COVID-19 Scotland daily update

28 April, 2020

Overall update

Here is the daily report for COVID-19 in Scotland for Tuesday, 28 April 2020. For the full dashboard, including comparisons with other countries, please visit here.

Deaths:

The death toll is currently 1332.

The number of new deaths reported today was 70, which represents a 5.5% increase on yesterday's total.

The weekly ratio for new deaths measured over the last 7 days was 0.9, which is not significantly less than 1.

Cases:

The total number of cases is currently 10,721.

The number of new cases today is 200, which represents a 1.9% increase on yesterday's total.

The weekly ratio for new cases was 0.9, which is significantly less than 1.

Cases per capita (measured per 10,000 head of population):

The highest incidence over the last day was 0.6, which occurred in Greater Glasgow and Clyde.

The highest cumulative incidence is 30.6, which is in Tayside.

Health Boards*:

The largest increase in cases in absolute terms by health board was 73 cases, which occurred in Greater Glasgow and Clyde.

The largest relative increase in cases was 2.9%, which occurred in Greater Glasgow and Clyde.

The highest weekly ratio for new cases was 1.4, which occurred in Grampian, Shetland and Orkney. The 95% confidence interval does not include a ratio of 1.

Tests:

The total number of tests reported is 51,499.

The total number of positive cases to date is 10,721.

The percentage of tests which were positive is currently 20.8%.

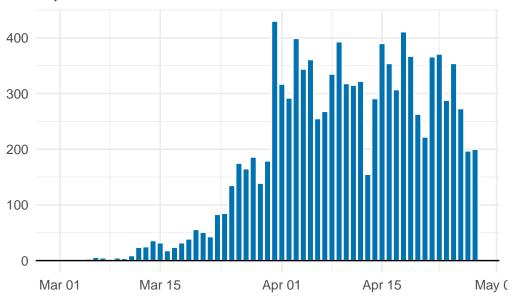
*To enhance graph readability and to account for cases being reallocated across health boards, the following health boards are grouped together: Grampian, Shetland and Orkney; Highland and Western Isles.

The data in this report are provided by Health Protection Scotland and published daily by the Scottish Government here. This report has been compiled in collaboration between members of the Epigroup and EERA groups at the University of Edinburgh.

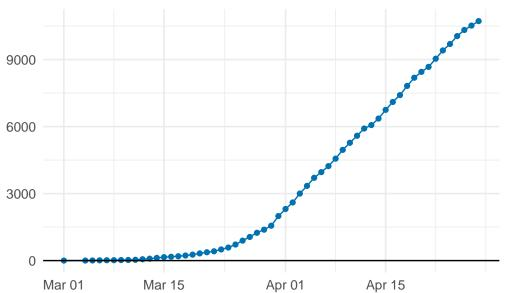
Plots

Confirmed cases

Daily confirmed cases

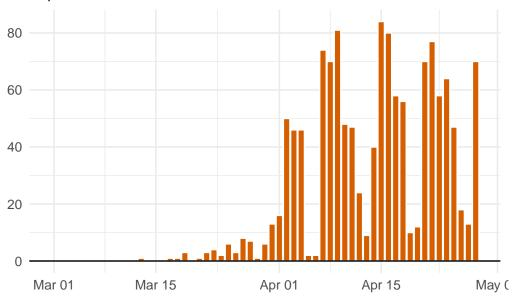


Cumulative confirmed cases

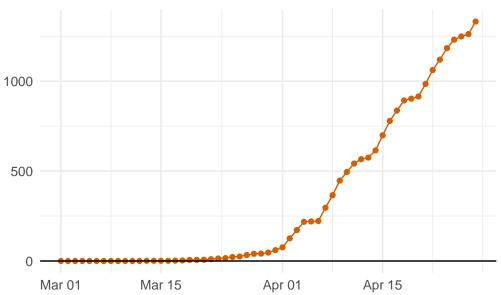


Deaths

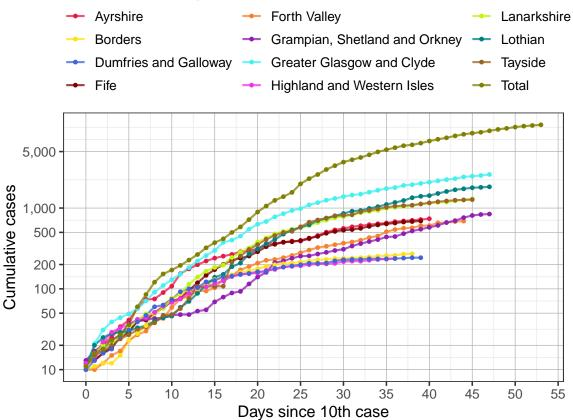




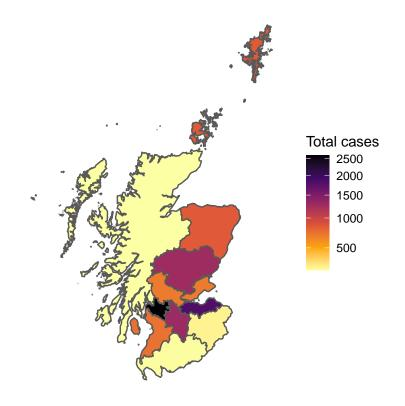
Cumulative confirmed deaths



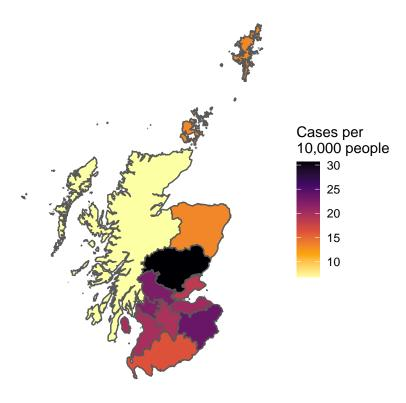
Cumulative confirmed cases by Health Board in Scotland



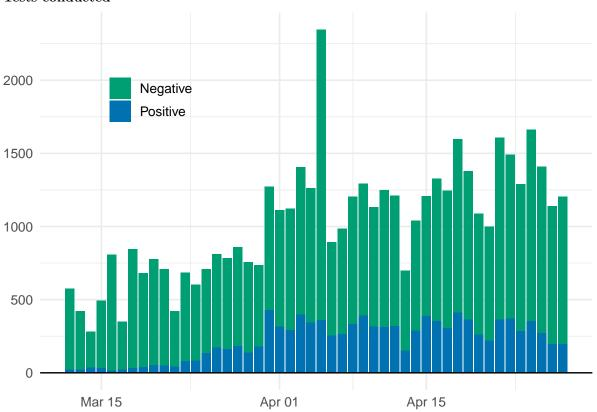
Total COVID-19 Cases in Scotland



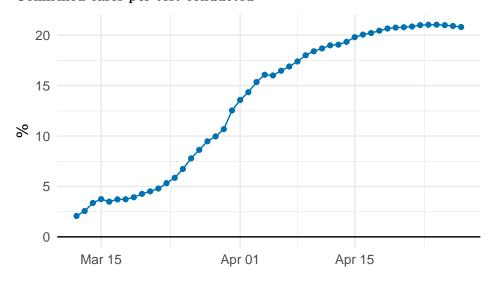
Per Capita COVID-19 Cases in Scotland



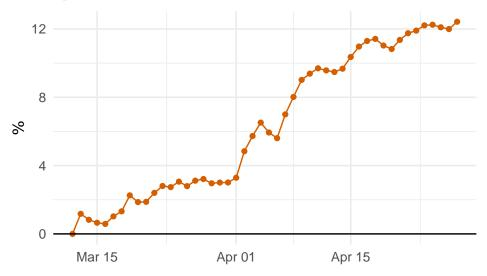
Tests conducted



Confirmed cases per test conducted

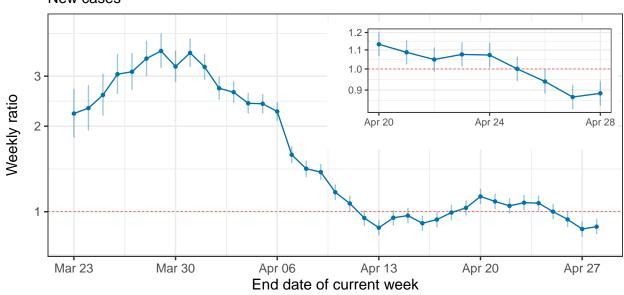


Deaths per confirmed case

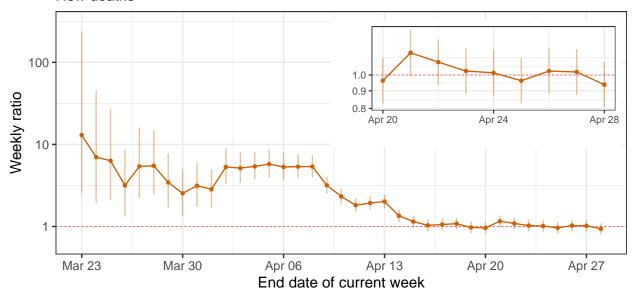


Weekly ratios

New cases



New deaths



New cases



