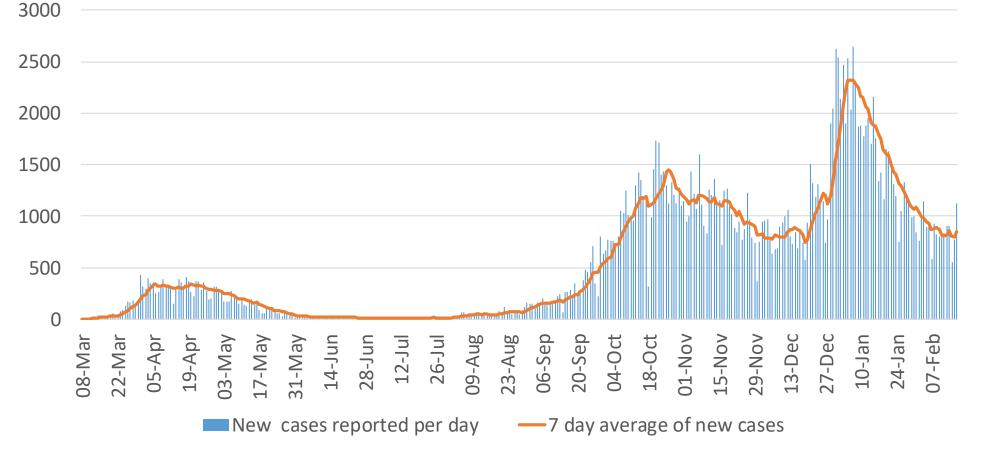
OFFICIAL SENSITIVE

Covid: State of the epidemic

Wednesday 17th February

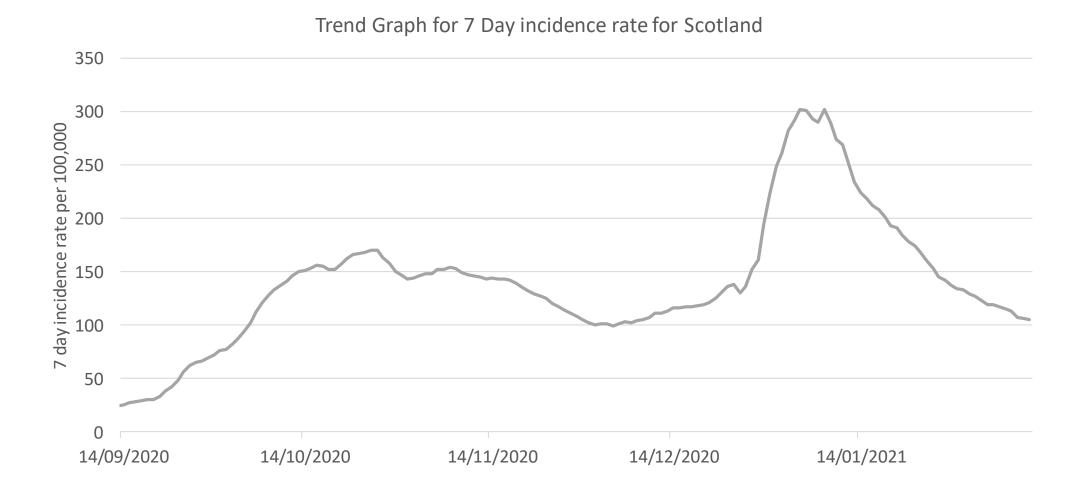
Number of confirmed Covid cases per day in Scotland March 2020 – Feb 2021

OFFICIAL



Seven day incidence rate for Scotland per 100,000 population by specimen date

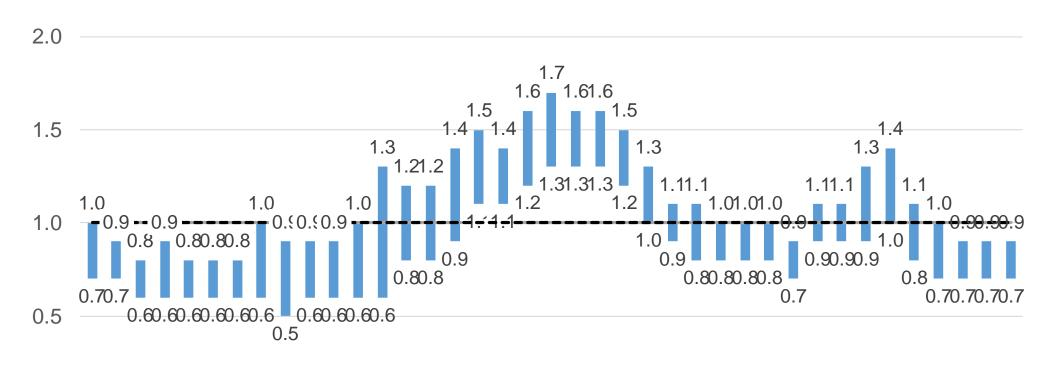
OFFICIAL



The R-rate in Scotland

OFFICIAL

SENSITIVE



The current range for R in Scotland is between 0.7 and 0.9. This is unchanged from 0.7 to 0.9 on 10 February 2021.

Source: Scottish Government COVID-19: modelling the epidemic in Scotland

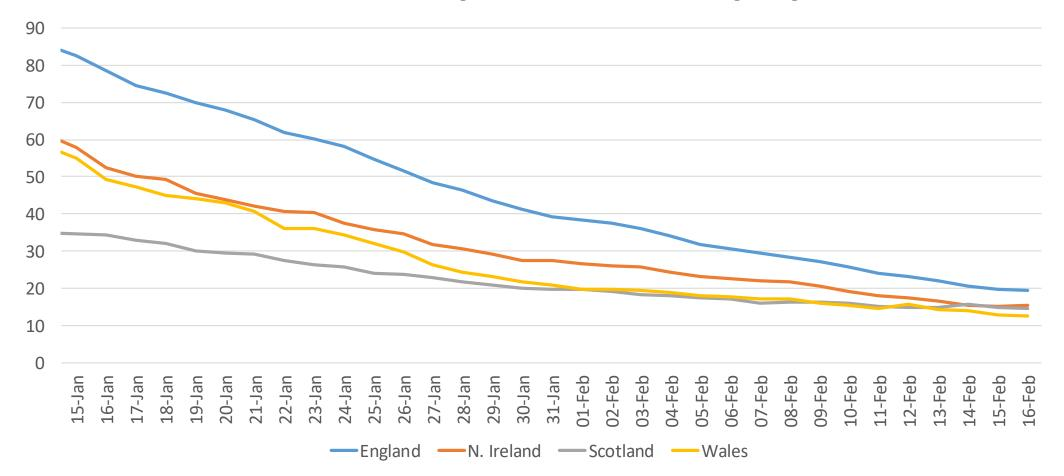
Variants of concern or under investigation

OFFICIAL SENSITIVE

	Variant VOC- Variant VOC-202012/02 (S. African 202012/01 (UK VOC) VOC)		Variant VUI- 202101/01 (Brazilian/Japan P1) (Brazilian P2)		Variant VUI 202102/01 (derived from A.23 'Liverpool')		Variant VOC 20210 2/02 (E484K B1.1.7 'south west')		
England	total cases 68,022	genomically confirmed cases 135	genomically probable cases 58	Total genomically confirmed cases 30	genomically confirmed cases 0	genomically probable cases 0	genomically confirmed cases 42	genomically probable cases 13	genomically confirmed cases 22
Scotland	1413	6	1	1	0	0			
Wales Northern	2,631	12	5	0	0	0			
Ireland	127	0	0	0	0	0			
Total cases	12,193	153	64	31	0	0			

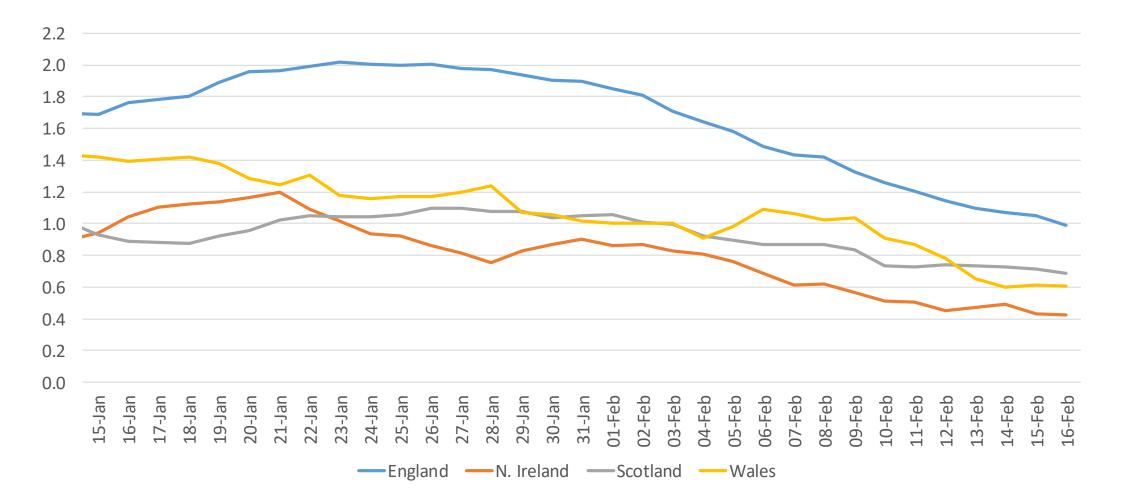
7 Day Average of New Daily Cases by country for UK nations per 100,000 population

OFFICIAL

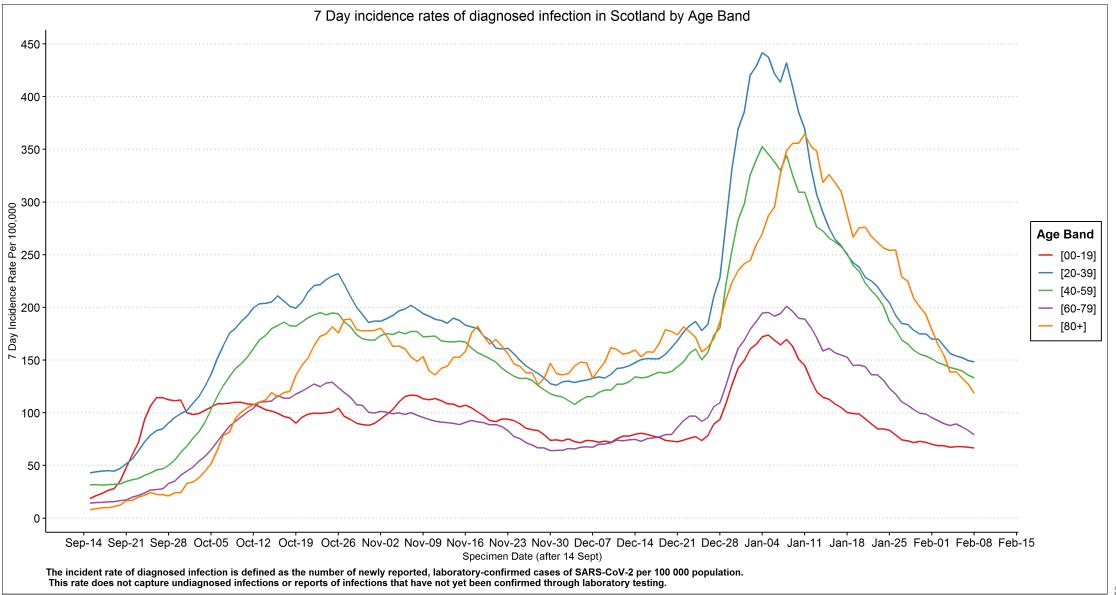


7 Day Average of New Daily Deaths by country^{SENSITIVE} for UK nations per 100,000 population

OFFICIAL



7 day incidence rate per 100,000 population by age group

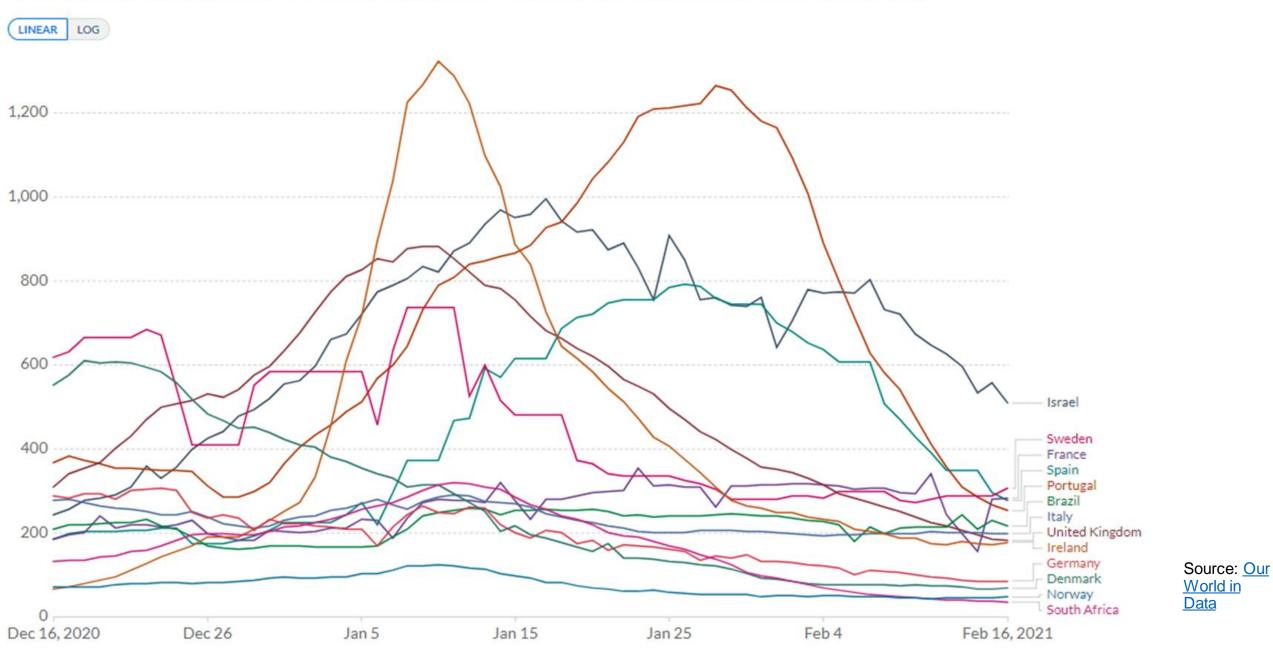


OFFICIAL

Daily new confirmed COVID-19 cases per million people

Shown is the rolling 7-day average. The number of confirmed cases is lower than the number of actual cases; the main reason for that is limited testing.

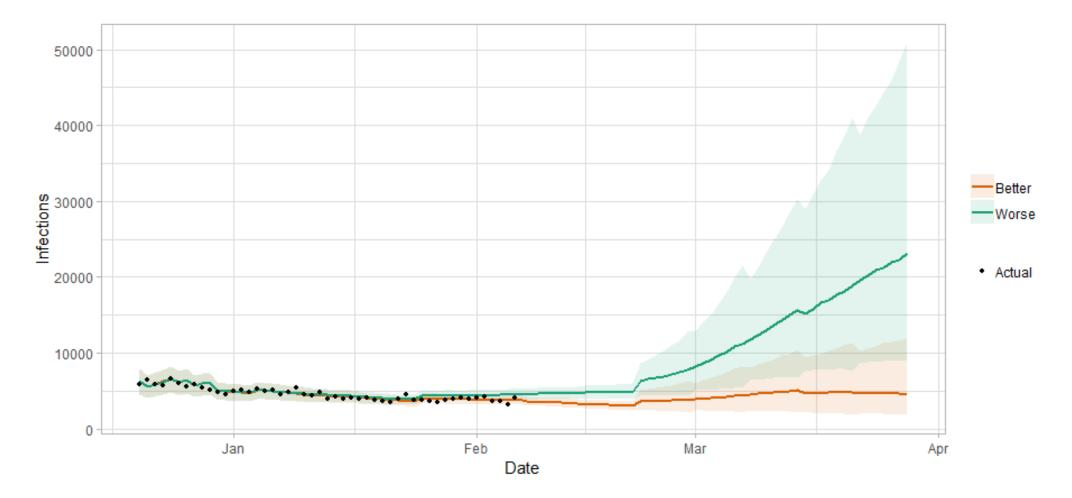




Medium term projections of modelled total new infections

OFFICIAL

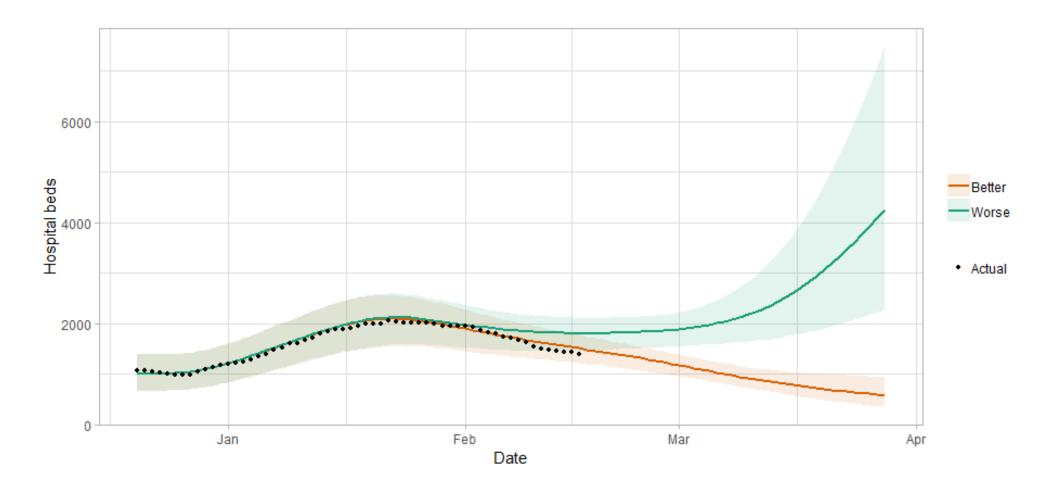
SENSITIVE



Actual and projected hospital bed use for Covid patients

OFFICIAL

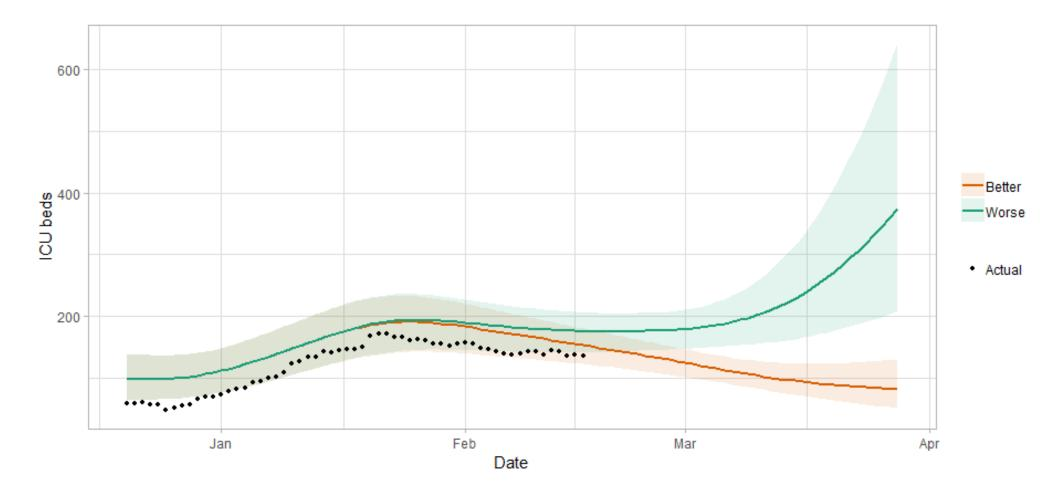
SENSITIVE



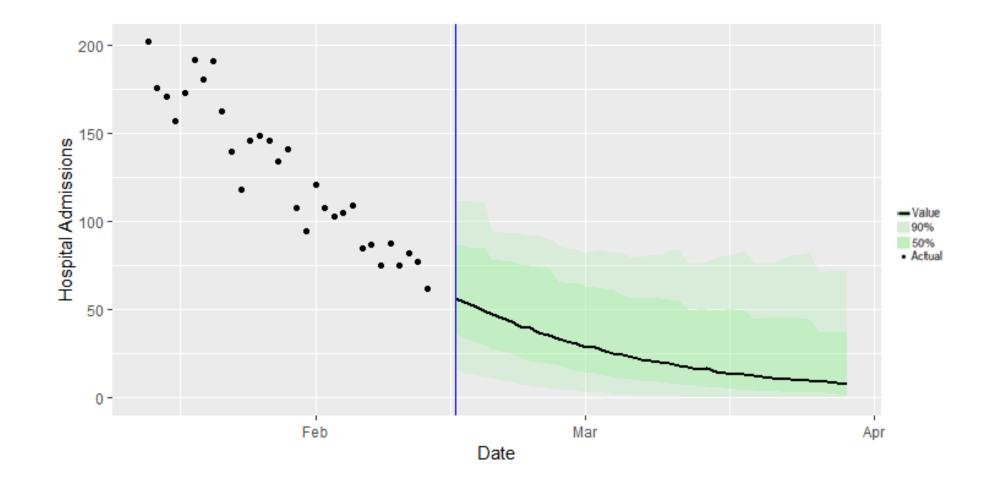
Actual and projected ICU bed use for Covid patients

OFFICIAL

SENSITIVE



SAGE medium-term projection of daily hospitalisations in SENSITIVE Scotland, including 50% and 90% credible intervals.



OFFICIAL Mean Adult Contacts (truncated at 100) from **SENSITIVE** SCS 0 \boxtimes Cohort Interventions contacts Local Restrictions Commence an National Household Restrictions Ē

 0
 0
 0
 0
 0
 0
 0
 0
 0
 0
 0
 0
 0
 0
 0
 0
 0
 0
 0
 0
 0
 0
 0
 0
 0
 0
 0
 0
 0
 0
 0
 0
 0
 0
 0
 0
 0
 0
 0
 0
 0
 0
 0
 0
 0
 0
 0
 0
 0
 0
 0
 0
 0
 0
 0
 0
 0
 0
 0
 0
 0
 0
 0
 0
 0
 0
 0
 0
 0
 0
 0
 0
 0
 0
 0
 0
 0
 0
 0
 0
 0
 0
 0
 0
 0
 0
 0
 0
 0
 0
 0
 0
 0
 0
 0
 0
 0
 0
 0
 0
 0
 0
 0
 0
 0
 0
 0
 0
 0
 0
 0
 0
 0
 0
 0
 0
 0
 0
 0

Share of people who received at least one dose of COVID-19 vaccine, Feb 16, 2021

Share of the total population that received at least one vaccine dose. This may not equal the share that are fully vaccinated if the vaccine requires two doses.

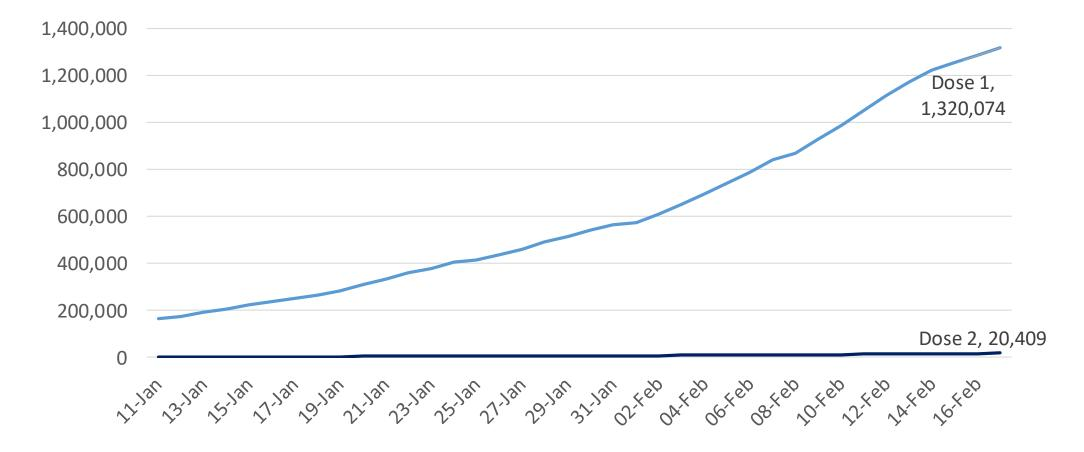
Add country

OFFICIAL SENSITIVE

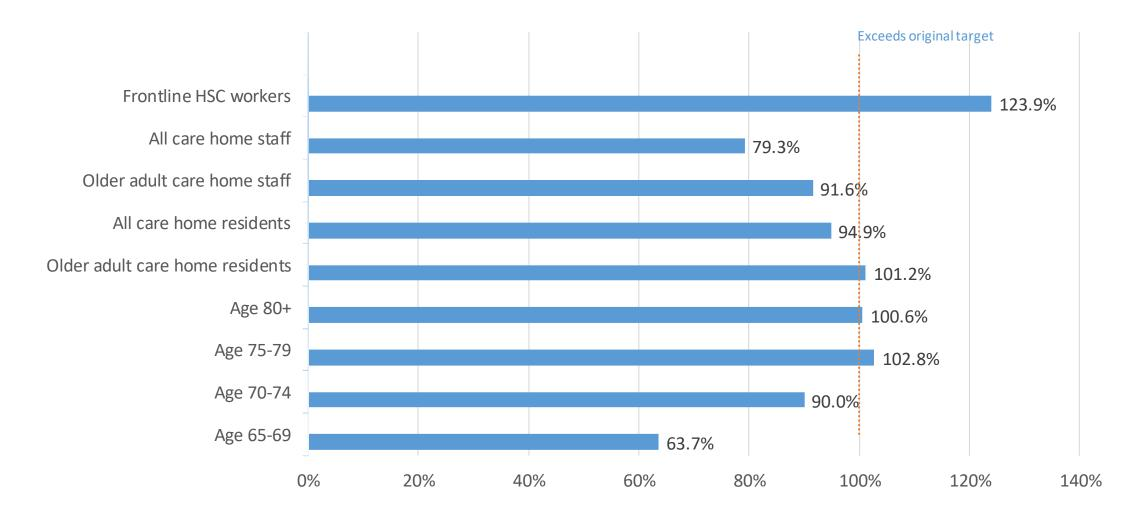
Israel					47.04%	
United Kingdom		2	2.94% (Feb 15, 2021)			
Bahrain	14.87%					
Serbia	13.	88%				
Chile	12.14%					
United States	11.86%					
Turkey	4.72%					
Slovakia	4.43% (Feb 15, 2021)					
Denmark	4.32% (Feb 15, 2021)					
Norway	4.3% (Feb 15, 2021)					
Poland	3.97% (Feb 15, 2021)					
France	3.39% (Feb 15, 2021)					
Germany	3.36% (Feb 15, 2021)					
Spain	3.27% (Feb 15, 2021)			1		
Italy	3.02%					
Brazil	2.5%					
Russia	1.51% (Feb 10, 2021)					
Bangladesh	0.83%			1		
Indonesia	0.41%					
0%	10%	20%	30%	40%		

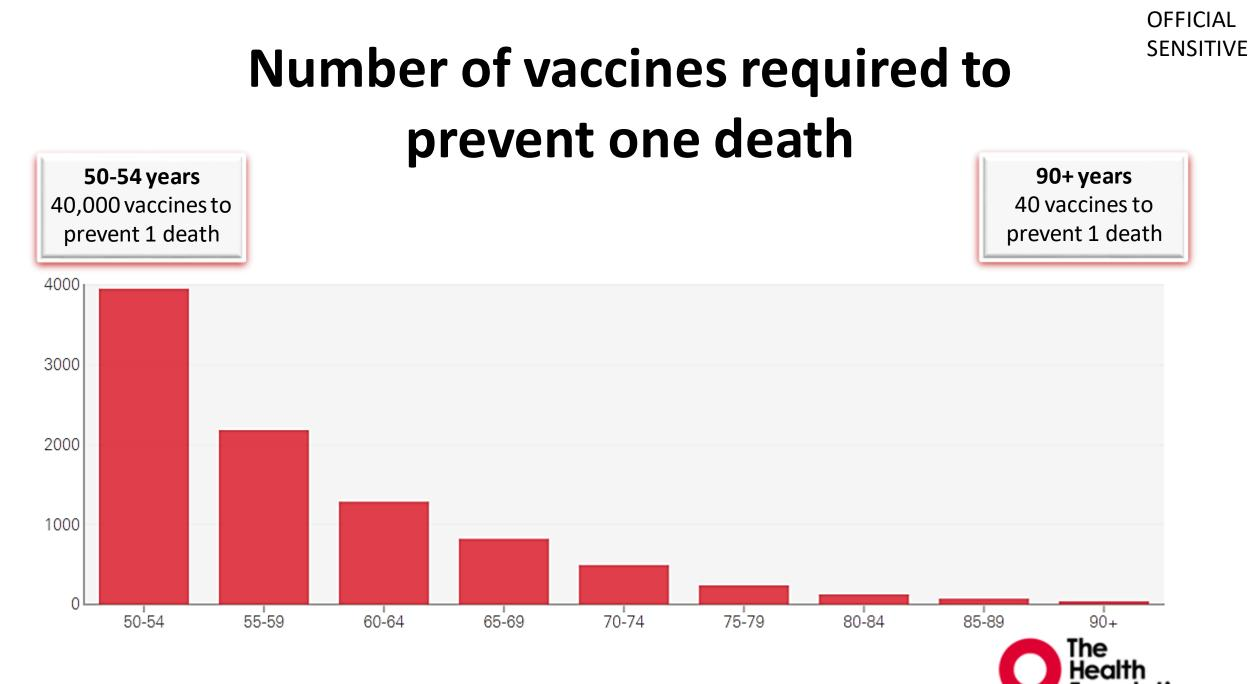
Number of people who have received the first dose of the COVID vaccination

OFFICIAL



COVID-19 Vaccinations in Scotland by JCVI Priority Group





Source: The Health Foundation 2021

Conclusions

1	The rate of decline in the number of cases of COVID-19 has slowed, with R remaining at the same level.
2	Hospital and ICU demand has decreased further in the last week. Reported deaths have decreased by 2% in the week to 10 th February.
3	Variant B.1.1.7 is now prevalent in Scotland and has further increased in prevalence this week. We are monitoring other variants of concern.
4	Over 1.3 million people have now been vaccinated, including over 285,000 frontline health and social care workers. Older adult care home residents vaccinated also exceeded the original target.