# COVID-19 Scotland daily update

## 23 April, 2020

### **Overall update**

Here is the daily report for COVID-19 in Scotland for Thursday, 23 April 2020. For the full dashboard, including comparisons with other countries, please visit here.

#### Deaths:

The death toll is currently 1120.

The number of new deaths reported today was 58, which represents a 5.5% increase on yesterday's total. The average daily growth rate for new deaths measured over the last 7 days was +9.7%, but the 95% confidence interval includes zero growth.

#### Cases:

The total number of cases is currently 9,409.

The number of new cases today is 371, which represents a 4.1% increase on yesterday's total. The average daily growth rate for new cases measured over the last 7 days was -0.6%, but the 95% confidence interval includes zero growth.

#### Cases per capita (measured per 10,000 head of population):

The highest incidence over the last day was 1.1, which occurred in Forth Valley. The highest cumulative incidence is 27.9, which is in Tayside.

#### Health Boards\*:

The largest increase in cases in absolute terms by health board was 89 cases, which occurred in Lothian. The largest relative increase in cases was 8.5%, which occurred in Grampian, Shetland and Orkney. The fastest average daily growth rate for new cases over the past 7 days was +26.2%, which occurred in Grampian, Shetland and Orkney. The 95% confidence interval includes zero growth.

#### Tests:

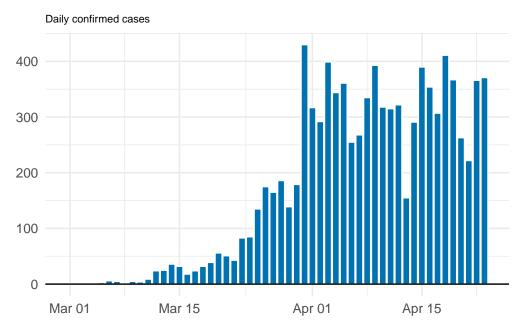
The total number of tests reported is 44,799. The total number of positive cases to date is 9,409. The percentage of tests which were positive is currently 21.0%.

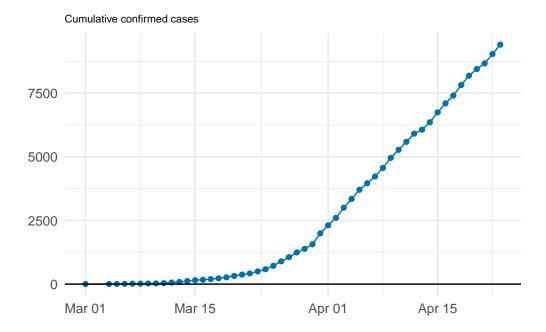
\*To enhance graph readability and to account for cases being reallocated across health boards, the following health boards are grouped together: Grampian, Shetland and Orkney; Highland and Western Isles.

The data in this report are provided by Health Protection Scotland and published daily by the Scottish Government here. This report has been compiled in collaboration between members of the Epigroup and EERA groups at the University of Edinburgh.

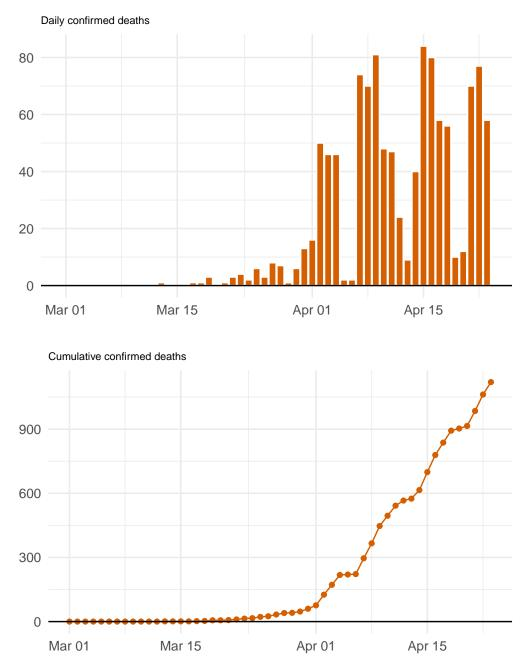
## Plots

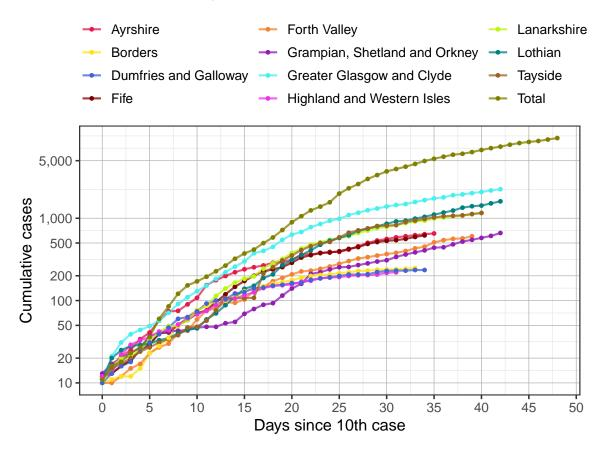
Confirmed cases





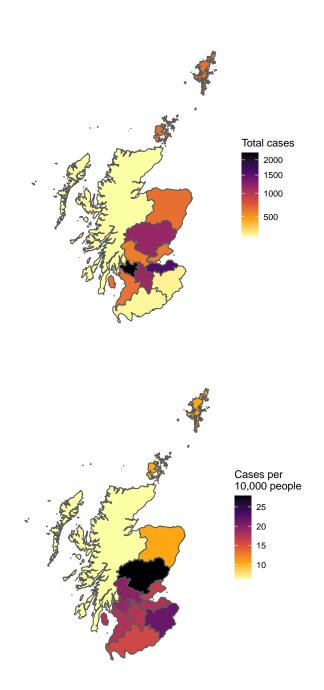
## Deaths



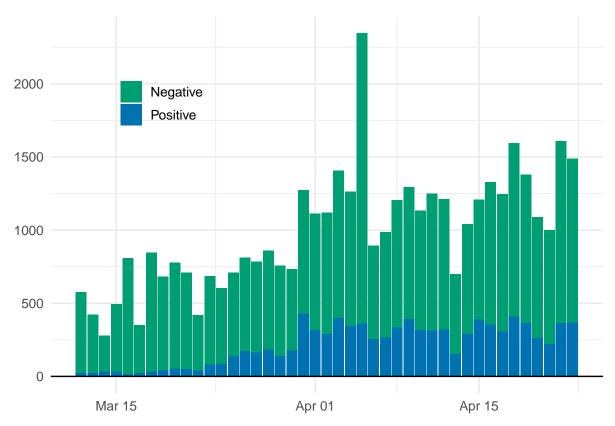


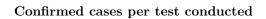
Cumulative confirmed cases by Health Board in Scotland

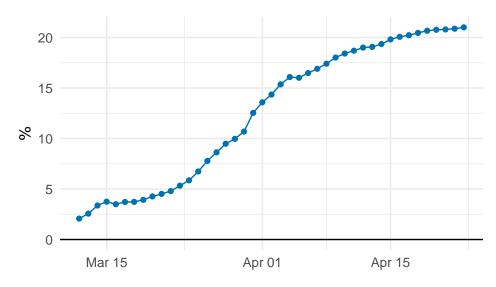
Maps



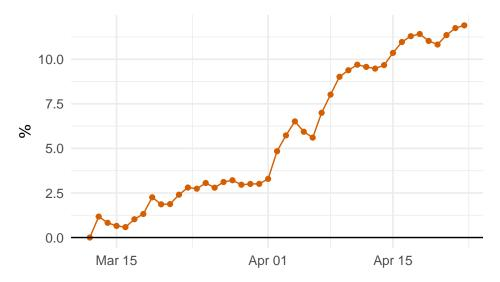
## Tests conducted







Deaths per confirmed case



Epidemic growth rates

